
Techno-Economic Analysis for Innovation Valuation

Sark/ www.sark7.com



Integrated financial modeling & simulation for high-risk / high-reward innovation valuation

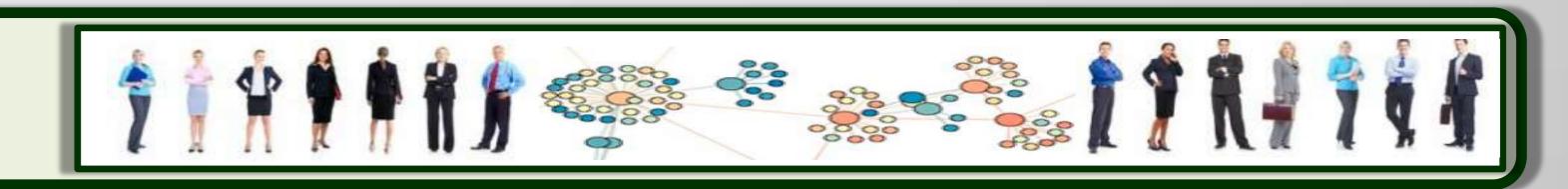


This integrated techno-economic analysis process offers a framework for undertaking complex valuation to guide strategic decision making and to refine strategy. The method integrates Net Present Value (NPV), Monte Carlo simulation, and Real Options Analysis (ROA) to extrapolate the value of an innovation, particularly when new and uncertain markets are involved.

<u>Keywords</u>: techno-economic analysis, valuation, innovation, strategy, management of uncertainty, optimization, IP, R&D, NPV, ROA



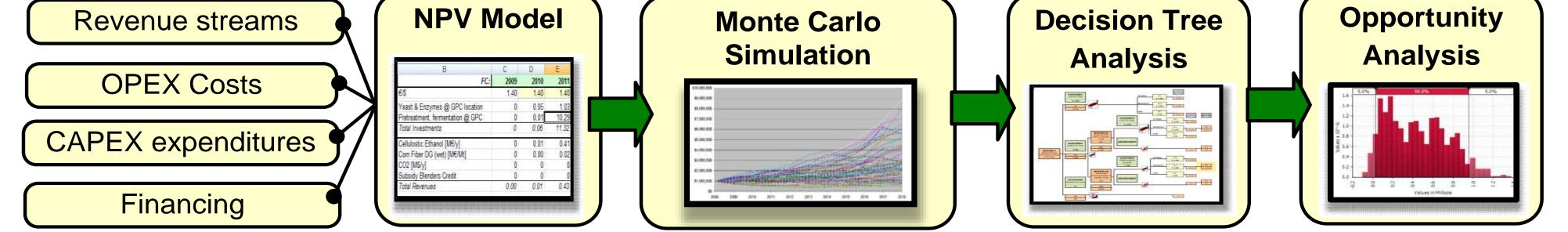
Identifying business objectives, model artifacts, data & structure





identification of business needs, requirements, opportunities, challenges, risk Organizational tolerance, and key historical data. A highly segmented NPV model provides a skeleton. A Project Finance approach is utilized for value analysis, focusing on: 1) cash flows, 2) stakeholder segmentation, and 3) explicit risk identification and allocation (i.e. partners, customers, financiers).





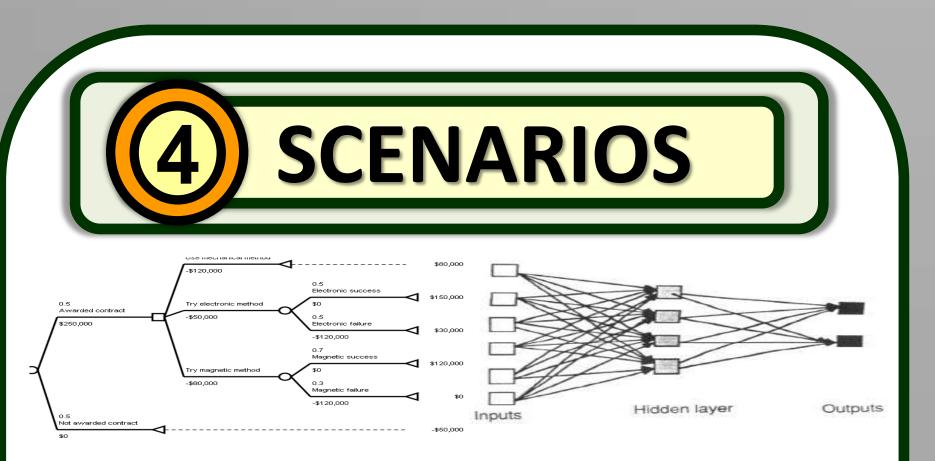
Static Net Present Value (NPV) analysis presents a highly linear and selective view of a prospect, often overlooking key opportunities and risks. The techno-economic model framework extends traditional Net Present Value (NPV) analysis via integrated Monte Carlo (probability) and Real Options Analysis (scenarios) to facilitate robust analysis of risks and opportunities. Continuously and iteratively refined, the model is an organizational artifact, bringing together diverse experts and stakeholders into a unified, structured conversation. Economy and transparency are key: the model must be as simple as possible with a clear audit path concerning key assumptions.

Integrated simulation gives direct

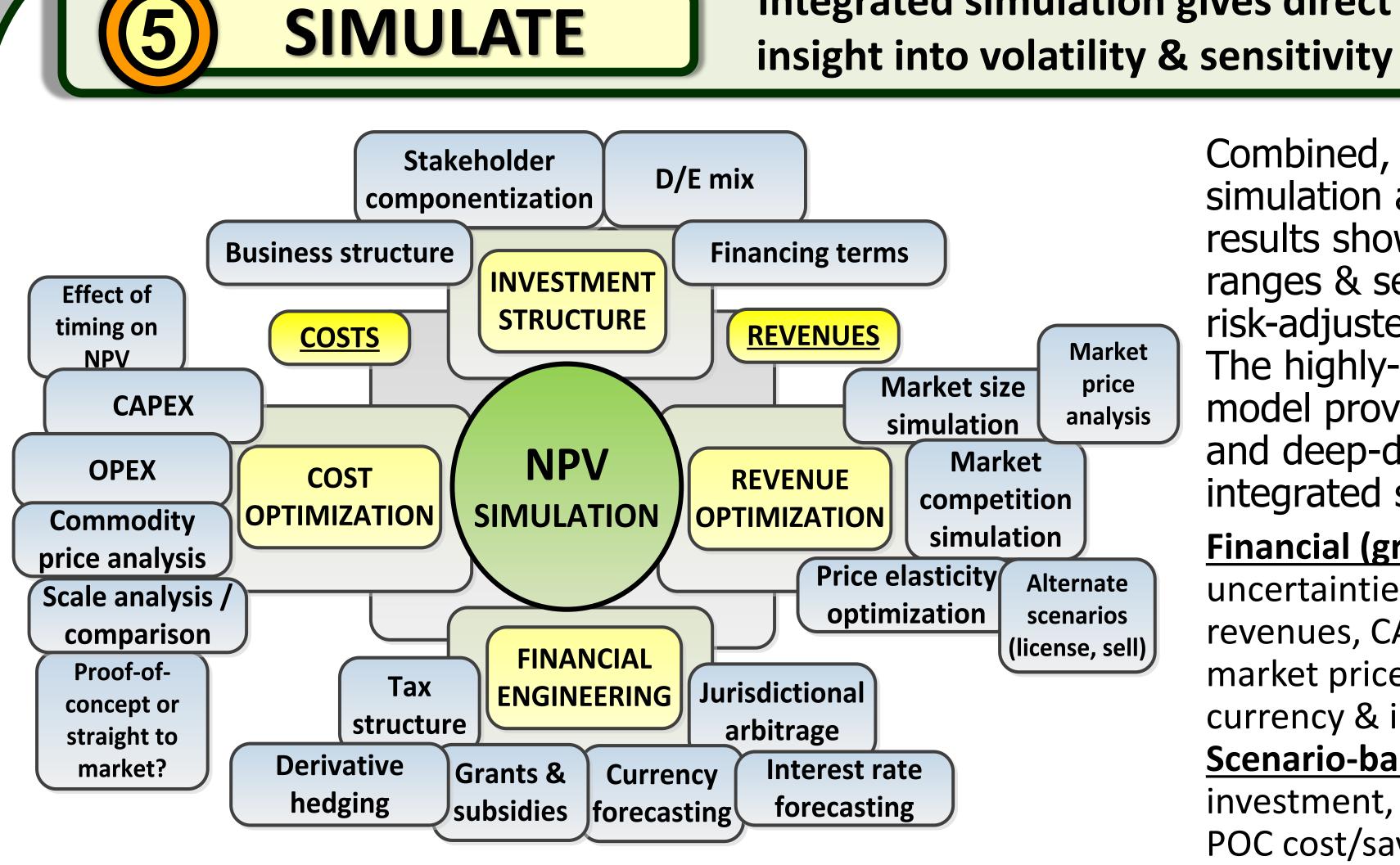
Static variables are extended to 'ranges' (i.e. min, max, average; historical probability distributions) based upon historical data and experts. Key variables are enhanced according to an understanding of their probabilistic behavior, bringing insight to variable factors affecting capital/operating costs, revenue, economic factors, etc.

RANGES

SCENARIO



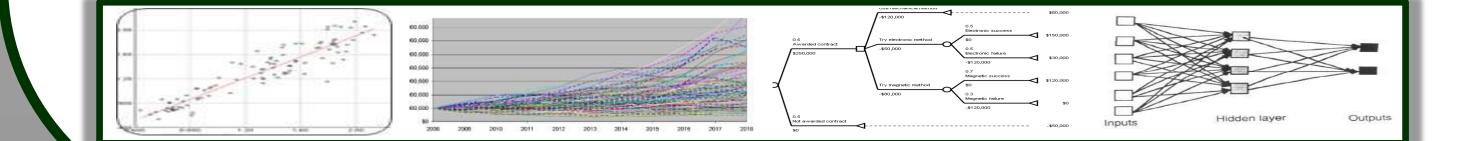
Gross and uncertain factors (both risks & opportunities) are added to the NPV model via a branching Decision Tree. Such factors could include: chance and cost of legal suit, chance of subsidy/grant, market size, R&D success/failure, chance of competitor entering, alternate strategies for commercialization (timing, scale, offering, licensing, partnering, sell). Decision Tree analysis allows for advanced like-to-like introspection regarding macro-level risks and opportunities.



Combined, Monte Carlo simulation and Decision Tree results show expected ranges & sensitivities via risk-adjusted NPV outcomes. The highly-segmented model provides both roll-up and deep-dive insights into integrated strategic factors:

Financial (granular):

uncertainties, price variability, revenues, CAPEX/OPEX, market price elasticity, currency & interest rates, etc... Scenario-based (gross): investment, timing, scaling, POC cost/savings, risk



strategies, commercialization/revenue strategies, financing, market, key risks, etc...



Refine comparative scenarios by optimizing structure, planning, timing...



Review and validate: refine model via refined information and understandings

Integrated simulation allows for formal volatility, sensitivity, and optimization analysis at both a gross and granular level (final NPV and component-level). Gaining insight into systemic dynamics, particular areas can be targeted for efficiency / exploitation. Structured scenarios can then be tailored to optimize profits and to reduce costs.

The universal NPV basis allows for like-to-like comparisons across a diverse strategic portfolio. Comparative strategies can be refined: structured financing, hybrid models (i.e. licensing, risk sharing), scaling, timing, tax, etc. Implicit stakeholder perceptions & assumptions are made explicit & verified throughout development and refinement of the model.